

The PLANEX LHS 225 – Easy to guide, almost unstoppable.



BENEFITS at a glance

- One machine with different lenghts
 → saves time and cost
- Twice as efficient as an equivalent machine
 → saves time (do 2 walls in the time of 1 wall)
- Suction power adjustment
 → ensures high quality of work
 → convenient for long periods of work
- Storage and transportation in a systainer
 → saves time
- Detachable brush segment for sanding edges
 → Saves time, ensures high quality of work
- Mechanical hose lock, hose does not slide off
 Saves time, ensures high quality of work
- Robust drive system
 > saves time and cost

New Products Autumn 2007 The *PLANEX* LHS 225 with special dust extractor SRM 45 E





more **BENEFITS** at a glance

- Special dust extractor with constant suction performance for excellent dust removal
 → Ensures high quality of work
- Holder for *PLANEX* on the dust extractor for easy handling
 → Saves time



The *PLANEX* **LHS 225 - Quality in detail.**





The PLANEX LHS 225 – A long neck sander like no other.

Easy to guide, due to perfect gravitational balance and adjustable dust extraction

Almost unstoppable, due to the two-speed gears and high torque

and...

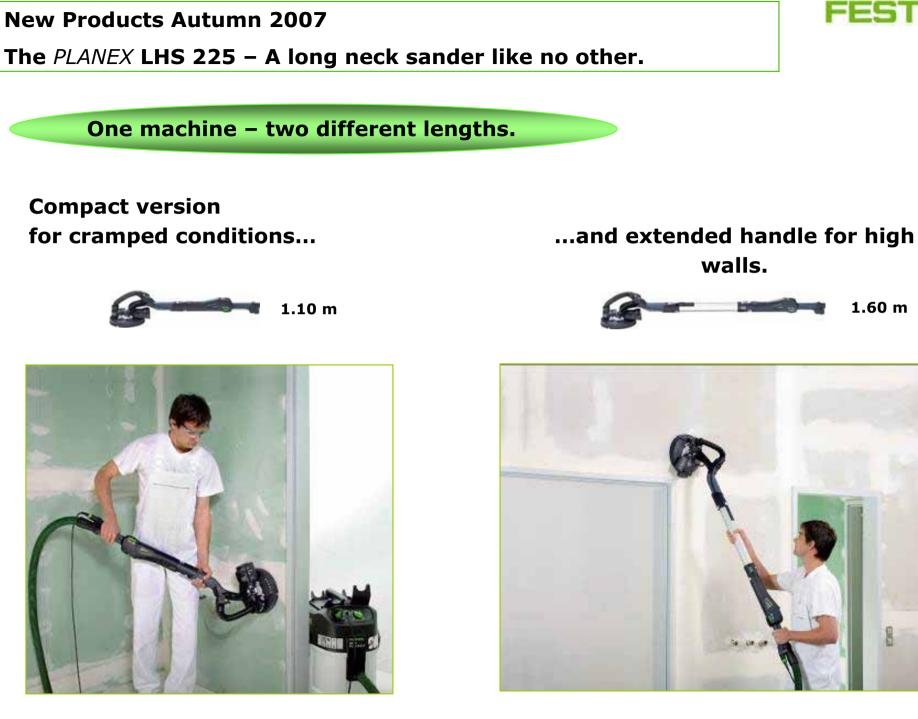


The *PLANEX* LHS 225 – A long neck sander like no other.

One machine adjustable to two different lengths. Perfect for painters and drywallers.









1.60 m

Compact version for cramped conditions...



The PLANEX LHS 225 – A long neck sander like no other.

Even 3 machines in 1!

A second handle extension is also available for the *PLANEX*. For surfaces that other machines struggle to reach.







The *PLANEX* **LHS 225 – A long neck sander like no other.**

The main feature of the *PLANEX* – the quick-release attachment system.



The *PLANEX* LHS 225 - All the power you need.

Simply detach the extension to convert to a compact drywall sander.



- One machine for different length requirements
- Simple length adjustment, no tools required
- Robust, extremely durable connection




The *PLANEX* **LHS 225** - **Outstanding material removal capacity**.

Feel the power.



The benefits:

- Extremely efficient material removal for perfect working results
- Non-tiring work, saves time



Festool testing laboratory 1/2007

FESTOOL

The PLANEX LHS 225 - Suction power adjustment.

Outstanding results with minimum effort.



The benefits:

- Perfect balance between guidance and reduced weight*
- Flat contact surface for efficient material removal

It's as simple as that:

There is a wheel on the handle for adjusting the suction power to the desired setting.



* only in combination with the PLANEX special extractor SRM 45 E and PLANEX sandpaper.





The PLANEX LHS 225 - MAXI SYSTAINER for tidy storage.

Typical Festool: convenient transportation.



- Safe, clean transportation
- Professional impression at the construction site
- Everything close at hand for efficient working progress
- Space for a second extension in the MAXI SYSTAINER



The PLANEX LHS 225 - Detachable brush segment.

Ideal for sanding edges adjacent to ceilings and walls.

The benefits:

- Sand right up to adjacent edges
- Change tools with a single hand movement



Press the lock downwards and remove the brush segment.

For adjacent edges and awkward spots: Sanding with the brush segment removed. The detached brush segment can be stored in the lid of the MAXI SYSTAINER.







The PLANEX LHS 225 – Mechanical hose lock.

Designed for maximum stability.



It's as simple as that:

Click the lock open.



Attach the extractor connector



closed.

- Hose does not slide off
- Efficient dust extraction in any position





The PLANEX LHS 225 - Robust drive system.



Endless power.



Robust steel gears mesh together perfectly to transfer the motor power effectively and achieve efficient material removal.

- Maximum utilisation of the motor power
- Extremely efficient material removal
- Durable for an extended service life

The PLANEX LHS 225 - Robust drive system.

The main feature of the PLANEX is the machine head.



- Helps guide the machine properly
- Sanding pad makes good contact with the surface

PLANEX special extractor SRM 45 E



Extraction with system – for extracting fine dust over large surfaces.

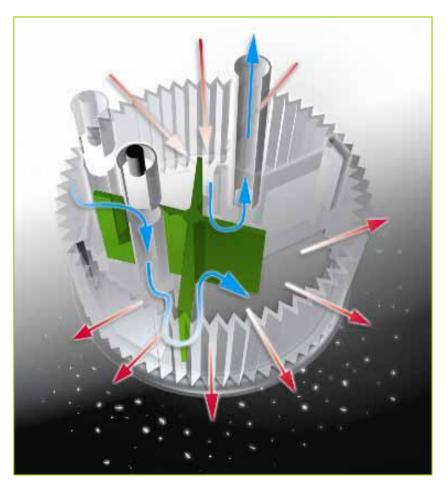
The powerful PLANEX LHS 225 requires an extremely efficient extractor. That's why Festool developed the PLANEX special extractor SRM 45 E.



PLANEX special extractor SRM 45 E

Automatic filter cleaning system

- for constant suction power.



The suction power of the PLANEX SRM 45 E remains constant even when large amounts of dust are extracted:

 \Rightarrow due to the fully-automatic main filtering system.

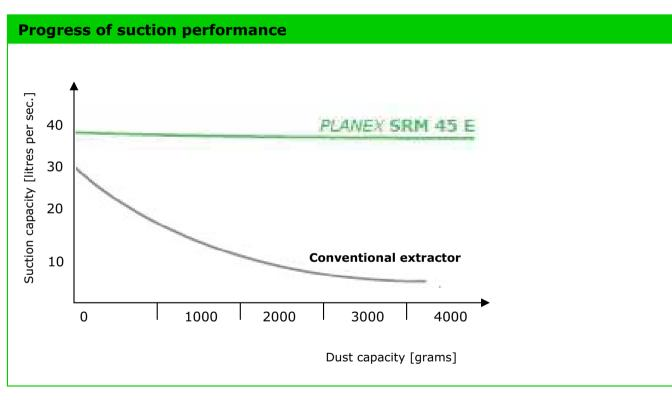
The system cleans accumulated dust from the main filter at regular intervals to

keep the suction performance constant, even during periods of continuous use involving large volumes of dust.



PLANEX special extractor SRM 45 E

Comparison of suction performance.




The automatic filter cleaning system keeps the suction power at a constant level.

Festool testing laboratory 1/2007



PLANEX special extractor SRM 45 E



FESTOOL

PLANEX special extractor SRM 45 E

PLANEX tool holder

- for supporting the PLANEX LHS 225 during sanding pad changes
- for holding the PLANEX LHS 225 during work breaks
- abrasive always close at hand

Other uses include:

- hose holder when changing working location
- store for the extension piece when not in use
- store for the brush segment





The PLANEX power set

商 225

Practical set.





For sanding large surfaces and extracting large quantities of dust.


August 2007 - Subject to alterations and errors. All illustrations are non-binding.

www.**festool**.com

Sales folder PLANEX LHS 225, Page 22



The *PLANEX* **LHS 225 – The single brochure**.



Order Number	Version
59186	German
59270	English
59189	French
59192	Italian
59196	Portuguese

Show the positioning and the advantages of the PLANEX LHS 225 and the PLANEX special dust extractor SRM 45 E.

Scope: 18 pages including accessories and consumables





The *PLANEX* **LHS 225 – The Interactive Product Tour IPT.**

Show the advantages of the PLANEX in application examples, device functions and product strength. The chapters can be chosen freely.

Further products of the IPT: DOMINO ROTEX KAPEX





Order Number: 59199 International version



The PLANEX long neck sander LHS 225 – Technical data

PLANEX long neck sander LHS 225 EQ

Technical data

Power consumption	500 W
Speed	310 - 920 rpm
Max. speed	920 rpm
Sanding motion	Rotation
Sanding pad (8-hole suction	dia. 215 mm
system)	dia. 225 mm
Abrasive (8-hole)	dia. 36 mm (27 mm)
Connection for dust extractor	3.80 kg at 1.10 m
Weight	4.60 kg at 1.60 m

Scope of delivery:

1 sanding pad dia. 225 mm (soft), 1x sanding disc Cristal P80, plug-it cable 4.0 m, in SYSTAINER SYS MAXI

Part number	Designation	EAN	PoM €
571574	PLANEX LHS 225 EQ-Plus 230V	4014549086544	849



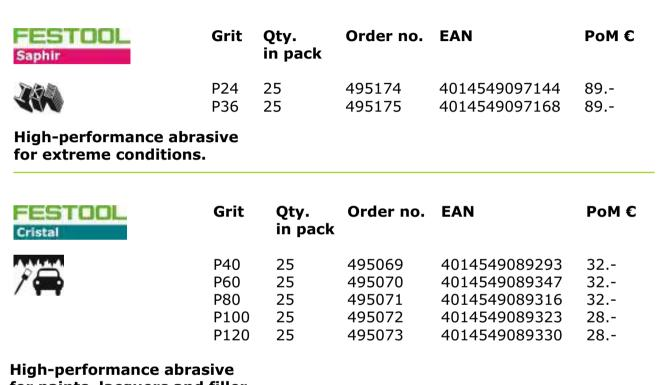
PLANEX POWER-Set

Туре	Designation	Order no.	EAN	РоМ €
PLANEX Power-Set	Long neck sander LHS 225 EQ-Set 230V	583474	4014549090732	1599



PLANEX abrasive dia. 225 mm

Consumable material *PLANEX* **LHS abrasive 225**



for paints, lacquers and filler.

Brilliant 2	Grit	Qty. in pack	Order no.	EAN	PoM €
	P150	25	495066	4014549089262	28
	P180	25	495067	4014549089279	28
	P220	25	495068	4014549089286	28

High-performance abrasive for paints and lacquers.

FESTOOL

Accessories *PLANEX* **drywall sander LHS 225**



Extension pipe	Туре	Designation	Qty.	Order no.	EAN	РоМ €
	Extension	VR - LHS 225	1	495169	4014549090473	149
Brush segment	Brush segment	BS-LHS 225	1	495166	4014549090435	19.90
Brush	Brush insert	BE-LHS 225	1	495167	4014549090442	28.90
Sanding pad	Sanding pad	ST-STF-D225/8-LHS 225	1	495168	4014549090466	79

August 2007 - Subject to alterations and errors. All illustrations are non-binding.

www.**festool**.com



Accessories PLANEX LHS 225



;	Туре	Designation	Qty. in pack	Order no.	EAN	PoM €
	SYSTAINER	SYS MAXI LHS 225	1	495193	4014549091067	76.88

PLANEX special extractor SRM 45 E – Technical data



PLANEX extractor SRM 45 E



Technical data

Power consumption	350 - 1200 W
Max. suction capacity	3600 l/min
Vacuum	2300 Pa
Container volume	45 I
Filter surface area	7800 cm ²
Maximum appliance socket load	2400 W
Mains cable	7.5 m
Weight	16 kg

Scope of delivery: Tool holder WHR/SRM 45-LHS 225, suction hose D 36 x 3.5 m-AS/LHS 225, 1x disposal bag, 1x cable hook, in a carton

Part number	Designation	EAN	РоМ €
583057	Dust extractor SRM 45 E-PLANEX	4014549090565	849.00

Accessories *PLANEX* special extractor SRM 45 E



PLANEX special antistatic hose	Туре	Designation	Qty. in pack	Order no.	EAN	РоМ €
	Special suction hose for <i>PLANEX</i> , antistatic with reducing sleeve for hose lock	D36x3.5m-AS/LHS 225	1	495000	4014549088319	110.17

PLANEX reducing sleeve						
000	Reducing sleeve to rebuild standard hose for use with <i>PLANEX</i>	D36 mm-AS-LHS 225	1	495013	4014549088326	16.59

Accessories *PLANEX* special extractor SRM 45 E





Туре	Designation	Qty. in pack	Order no.	EAN	PoM €
Absolute filter	AB-FI SRM 45-LHS 225	1	495016	4014549088364	43.65
Disposal bag Please use this	ENS-SRM 45-LHS 225 disposal bag for the sandi		495015 e <i>PLANEX</i> long r	4014549088340 neck sander LHS 225 EQ	26.85

Filter bag

Disposal bag



Filter bagFIS-SRM 45-LHS 2255495014401454908833330.80Please do not use in combination with the PLANEX long neck sander LHS 225 EQ.