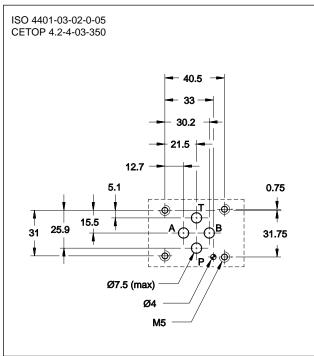
61 201/123 ED





MOUNTING SURFACE



PERFORMANCES (measured with mineral oil of viscosity 36cSt at 50°C)


Maximum operating pressure	bar	350
Minimum controlled pressure	bar	see ∆p - Q diagram
Max flow rate in controlled lines Max flow rate in the free lines	l/min	50 75
Ambient temperature range	°C	-20 / +60
Fluid temperature range	°C	-20 / +80
Fluid viscosity range	cSt	10 ÷ 400
Fluid contamination degree	According to ISO 4406:1999 class 20/18/15	
Recommended viscosity	cSt	25
Mass: PRM3-PT, -AT, -BT, -BA PRM3-DT, -D	kg	1,3 1,8

PRM3 DIRECT OPERATED PRESSURE RELIEF VALVE SERIES 10

MODULAR VERSION ISO 4401-03

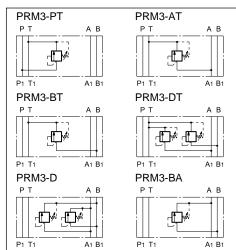
- p max 350 bar
- **Q** max (see table of performances)

OPERATING PRINCIPLE

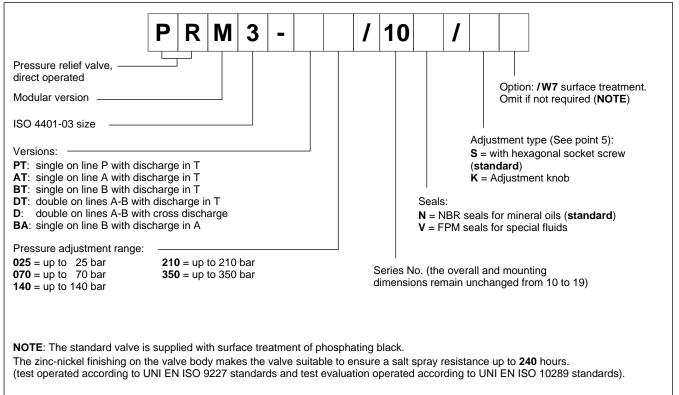


 It is supplied with a hexagonal head adjustment screw, locking nut and limitation of the maximum adjustment travel. A version with knob is also available.

HYDRAULIC SYMBOLS

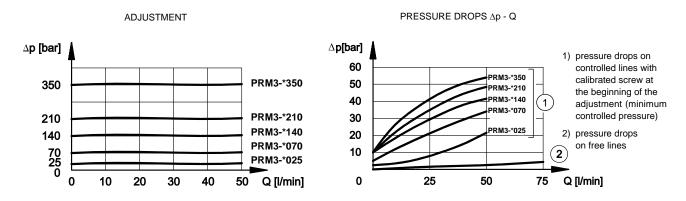


1 - IDENTIFICATION CODE



2 - CHARACTERISTIC CURVES

(values obtained with viscosity of 36 cSt at 50°C)



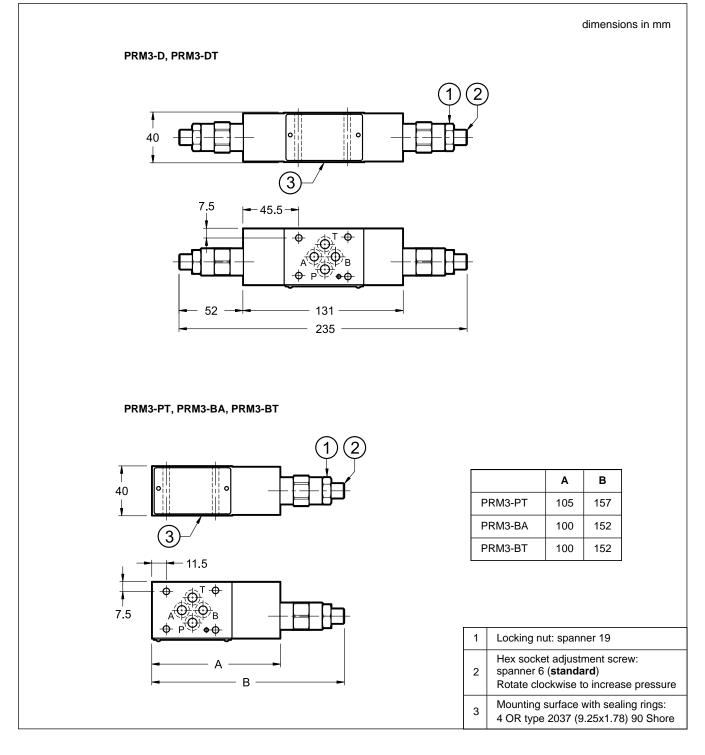
3 - HYDRAULIC FLUIDS

Use mineral oil-based hydraulic fluids HL or HM type, according to ISO 6743-4. For these fluids, use NBR seals (code N). For fluids HFDR type (phosphate esters) use FPM seals (code V). For the use of other kinds of fluid such as HFA, HFB, HFC, please consult our technical department.

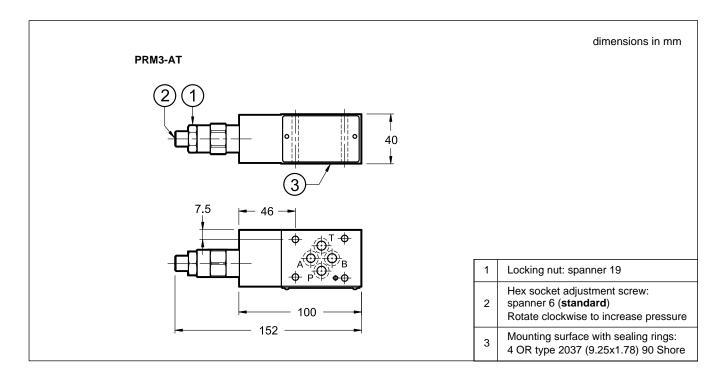
Using fluids at temperatures higher than 80 °C causes a faster degradation of the fluid and of the seals characteristics. The fluid must be preserved in its physical and chemical characteristics.



4 - OVERALL AND MOUNTING DIMENSIONS



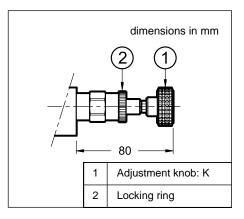




5 - ADJUSTMENT KNOB

The standard valve is supplied with the hex socket adjustment screw. A version with knob is also available.

Use the letter ${\bf K}$ in the identification code to order this version (see point 1).





DUPLOMATIC MS Spa

via Mario Re Depaolini, 24 | 20015 Parabiago (MI) | Italy T +39 0331 895111 | E vendite.ita@duplomatic.com | sales.exp@duplomatic.com duplomaticmotionsolutions.com